

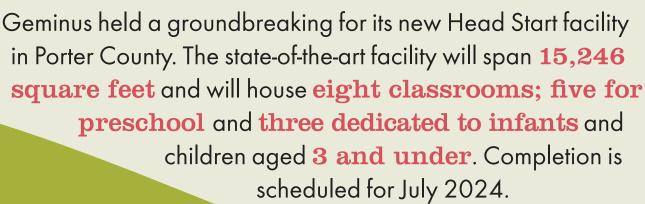
eminus Head Start is a program funded by the United States Department of Health and Human Services that serves Northwest Indiana's children and families with the greatest need. Geminus Head Start programs deliver services in core areas of early learning, health, and family well-being while engaging parents as partners every step of the way.

Vision Geminus Head Start will be an organization that inspires, empowers, and ignites children, families, and the community to reach their full potential.

Childhood education, impacting the lives of young children and their families. We anchor ourselves in the community, providing health, education, and family services through collaboration, comprehensive services, education, resources, and support, resulting in greater opportunities for personal growth and community connection.



Porter County Early Learning Academy



Family Picnic

In June, Geminus Head Start hosted the first in-person, end of the year family picnic since 2019. The event was complete with hamburgers and hot dogs for all enrolled families, with games and prizes, bounce houses, and DJ'd music. Community agencies also provided resources to the families. 838 children and their families attended.















Conscious Discipline Academies





Geminus Head Start was able to host **not one but two Conscious Discipline Academies** for our entire organization. Conscious Discipline is an evidence-based program that teaches adults how to **respond instead of react to conflict**, create safe homes, and safe schools.

Our pandemic and post-pandemic experiences have helped us more clearly see where shifts in adult mindset and upgrades to our interventions for students are needed. For over 25 years, Conscious Discipline has been a leader in this space, offering teachers and administrators the **fresh perspectives and strategies** necessary to address even the deepest challenges effectively.



Walk of Fame

After years of being held virtually, the 2023 Geminus
Head Start & Early Head Start Appreciation Luncheon
was once again held in person.

During the luncheon, a total of 39 parents

were recognized for their commitment, support,
kindness, hard work, and other achievements
throughout the program year. Geminus, Delegate, and
Childcare Care Partnership parents, nominated by
their site families, were honored during the luncheon. Each
received a personal video message, trophy, and certificate.

11 staff members, representing each role in the program and nominated by their co-workers, were also recognized during the luncheon. Those being honored received a certificate and personalized Walk-of-Fame star, reflecting the heartfelt message written about them.



Amber Gurley-Junkin

Lead Teacher Southridge

Brittni Lopez

Coordinator *Geminus*

Carla Morris-Parker

Program Assistant St. Mary

Dahlia McDaniel

Home Visitor Home-Based

Karen Colwell

Associate Teacher
Paul Saylor

Kimberly Vlcek

Site Director South Haven/Paul Saylor

Lindsey Osika

Master Coach Ridge View

Nicolette Martino

Case Manager Ridge View

Taniecia Johnson

Nutrition Aide St. Mary

Vanessa Marquez

Family Advocate
Safe Haven Homes/Robertson/New Beginnings

Zineb Garrido

Classroom Aide South Haven





In reviewing the public data to inform the 2022-23 Geminus Head Start Community Needs Assessment, we identified a number of key findings likely to inform organizational strategy and decision making in the coming years.

Key findings from public data include:

The Need for Services

• The percentage of children under 6 who need care has remained consistent over the last five years in Lake County but has increased in Porter County. While the total number of families receiving TANF grants has decreased between 2018 and 2023, the total number of households receiving SNAP benefits has increased in both Lake and Porter counties. This is especially relevant, given in April 2022,

- the Administration for Children and Families and the Food and Nutrition Service released a joint announcement about a change in Head Start policy that makes it easier for households receiving SNAP to become eligible for Head Start programs.
- Individuals in Lake County are more likely to speak
 a language other than English at home than those
 in Porter County or in Indiana in general. In Lake
 County, Spanish is the most common language other
 than English spoken at home (10% of the population).

Early Childhood Education Program Capacity


- The capacity of licensed early childhood education programs to serve children under 6 who need care remains at only half the need in Lake County and about one third of the need in Porter County.
- More licensed centers are available to older children than to younger children. In fact, nearly twice as many centers are available to preschoolers than to infants in Lake and Porter counties.

Geminus Meeting the Needs

- The unmet need for Head Start eligible children in Lake and Porter counties is 5,817 slots, when taking into consideration need based on income eligibility and available slots through Geminus and the CCDF child care voucher program.
- Geminus Head Start saw high rates of chronic absenteeism in the 2022-2023 program year (82% for HS, 94% for EHS). Top barriers to attendance indicated by parents and guardians included illnesses, family reasons and transportation issues.
- When asked what resources their family was in need of, top responses from parents and guardians included: additional child care, employment and job training, and transportation.

Current Issues Facing Early Childhood Education Programs

- Research shows that adverse childhood experiences have a relationship with challenging behaviors later in life. Early childhood education providers nationally have seen an increase in challenging behaviors, especially during and after the COVID-19 pandemic.
- Nationally and at the state level, staff vacancies are causing closed classrooms and under enrollment in Head Start programs, an issue that extends beyond Head Start to all types of early care and education programs. A key reason for staff vacancies and high turnover is compensation.



1668 Families Served

Together, along with our child care partners, we served 1,837 children and pregnant women (prenatal to age five) during the 2022-2023 program year.







2022-2023 Program Status

Category	Funded Enrollment No.	Avg. Monthly Enrollment %	Avg. Monthly Attendance %*	Total No. of Children Served	% of Eligible Children Served
Head Start	1216	94%	79%*	1368	87%
Early Head Start	148	62%	74%*	159**	83%
EHS-Child Care Partnership	200	99.9%	87%*	310	85%

^{*}Primary reasons for absences included illness, family reasons, and transportation issues.

^{**}Early Head Start is funded to serve 128 infants and toddlers and 20 pregnant women.

130 children and 29 pregnant women were served during the program year.

Category	% Received Physical Exam	% Received Dental Exam	% with Medical Home	% with Dental Home	% with Health Insurance
Head Start	88%	43%	99%	95%	98%
Early Head Start	73%	56%†	94%	64%	97%
EHS-Child Care	88%	39%†	99%	87%	92%

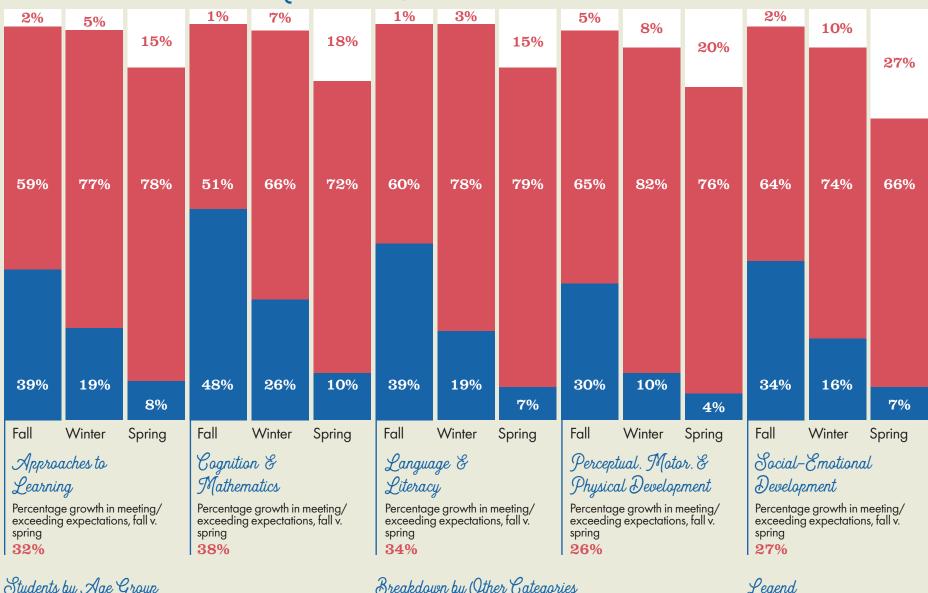
[†]Dental care assessment for Early Head Start reported only on 2-3 year old students

Family & Community Engagement

	Head Start	Early Head Start	EHS-Child Care Partnership Program
Parents Participating in Family Engagement Activities	822	93	210
Fathers Participating in Family Engagement Activities	338	37	34
Percentage of Families Who Received Family Service Referrals [*]	96%	95%	93%

 $^{{}^*\}mathrm{Referral}$ services include (but are not limited to) emergency crisis interventions, adult education, etc.

Head Start School Readiness Outcomes



Students by Age Group

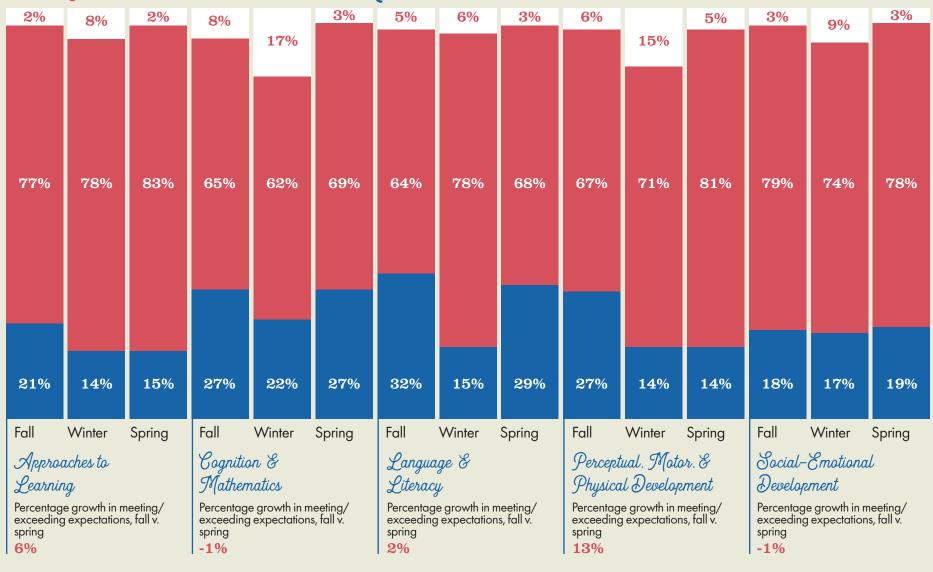
421 3-year-olds 4-year-olds 548 Breakdown by Other Categories

Returning Students 360 **IEPs** 47 Dual Language 74

Legend

Exceeds Met Below

Early Head Start School Readiness Outcomes



Students by Age Group

Birth to 1 year 1
1-2 years old 17
2-3 years old 41

Breakdown by Other Categories
Returning Students 24

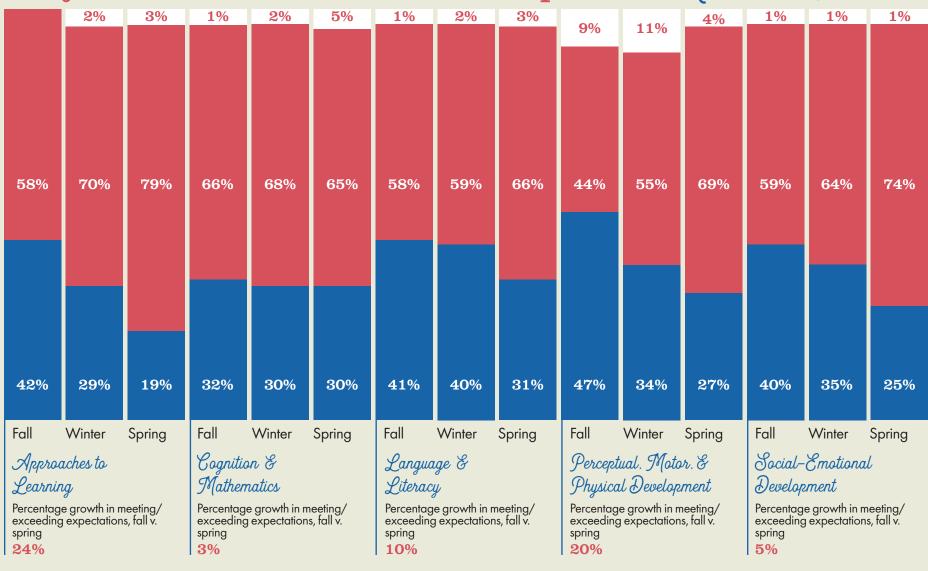
Returning Students 24
IFSPs 10
Dual Language 9

Legend

Exceeds

Met
Below

Early Head Start Child Care Partnerships School Readiness Outcomes



Students by Age Group

Birth to 1 year 9
1-2 years old 38
2-3 years old 113

Breakdown by Other Categories

Returning Students 78
IFSPs 8
Dual Language 5

Legend

Exceeds

Met
Below



	Head Start		Early Head Start		EHS-Child Care Partnership Program	
	2022-2023 Operating	Actual Expenditures	2022-2023 Operating	Actual Expenditures	2022-2023 Operating	Actual Expenditures
Revenues	Budget	•	Budget	•	Budget	•
Head Start Grant Revenue: Operations	\$14,891,878	\$14,891,878	\$1,901,669	\$1,901,669	\$4,007,056	\$4,007,056
Head Start Grant Revenue: Training	\$156,936	\$156,936	\$41,120	\$41,120	\$88,707	\$88,707
Head Start Grant Revenue: QI	\$63,285	\$63,285	\$11,768	\$11,768	\$15,903	\$15,903
Head Start Grant Revenue: COLA	\$339,535	\$339,535	\$43,358	\$43,358	\$91,361	\$91,361
Special One-Time Grants: American Rescue Plan	1	\$	\$	\$	\$	\$
TOTAL REVENUE	\$15,451,634	\$15,451,634	\$1,997,915	\$1,997,915	\$4,203,027	\$4,203,027
Expenses						
Total Personnel	\$6,027,319	\$6,027,319	\$751,533	\$1,009,515	\$830,483	\$830,483
Total Fringe	\$1,978,772	\$1,978,772	\$61,771	\$321,531	\$290,485	\$290,485
Total Fringe Total Personnel and Fringe	\$1,978,772 \$8,006,091	\$1,978,772 \$8,006,091	\$61,771 \$813,304	\$321,531 \$1,331,046	\$290,485 \$1,120,968	\$290,485 \$1,120,968
Total Personnel and Fringe	\$8,006,091	\$8,006,091	\$813,304	\$1,331,046	\$1,120,968	\$1,120,968
Total Personnel and Fringe Total Travel	\$8,006,091 \$	\$8,006,091 \$	\$813,304 \$	\$1,331,046 \$	\$1,120,968 \$	\$1,120,968 \$
Total Personnel and Fringe Total Travel Total Equipment	\$8,006,091 \$ \$	\$8,006,091 \$ \$	\$813,304 \$ \$	\$1,331,046 \$ \$	\$1,120,968 \$ \$	\$1,120,968 \$ \$
Total Personnel and Fringe Total Travel Total Equipment Total Supplies	\$8,006,091 \$ \$ \$208,030	\$8,006,091 \$ \$ \$208,030	\$813,304 \$ \$ \$25,168	\$1,331,046 \$ \$ \$27,700	\$1,120,968 \$ \$ \$144,123	\$1,120,968 \$ \$ \$144,123
Total Personnel and Fringe Total Travel Total Equipment Total Supplies Total Contractual	\$8,006,091 \$ \$ \$208,030 \$3,744,742	\$8,006,091 \$ \$ \$208,030 \$3,744,742	\$813,304 \$ \$ \$25,168 \$	\$1,331,046 \$ \$ \$27,700 \$	\$1,120,968 \$ \$ \$144,123 \$2,520,512	\$1,120,968 \$ \$ \$144,123 \$2,520,512
Total Personnel and Fringe Total Travel Total Equipment Total Supplies Total Contractual Total Construction	\$8,006,091 \$ \$ \$208,030 \$3,744,742 \$504,400	\$8,006,091 \$ \$ \$208,030 \$3,744,742 \$ \$3,080,015	\$813,304 \$ \$ \$25,168 \$ \$465,600	\$1,331,046 \$ \$ \$27,700 \$ \$	\$1,120,968 \$ \$ \$144,123 \$2,520,512 \$	\$1,120,968 \$ \$144,123 \$2,520,512 \$
Total Personnel and Fringe Total Travel Total Equipment Total Supplies Total Contractual Total Construction Total Other	\$8,006,091 \$ \$ \$208,030 \$3,744,742 \$504,400 \$2,988,371	\$8,006,091 \$ \$ \$208,030 \$3,744,742 \$ \$3,080,015	\$813,304 \$ \$ \$25,168 \$ \$465,600 \$693,843	\$1,331,046 \$ \$ \$27,700 \$ \$ \$639,169	\$1,120,968 \$ \$ \$144,123 \$2,520,512 \$ \$417,424	\$1,120,968 \$ \$ \$144,123 \$2,520,512 \$ \$417,424

(Porter County Building)

Policy Council Members



The maximum allowable expenditure for administrative costs is 15% of the total budget. During the 2023 Fiscal Year, that cost was 9.89% for share: Geminus was awarded a waiver for this obligation of 20% for Head Start and Early Head Start. The overall cost per child in Head Start was \$12,707; in Early Head Start the cost per child was \$13,499; and the Child Care Partnership Program cost per child was \$21,015.

* This report reflects financial data for the 2022-2023 Head Start, Early Head Start, and Early Head Start Child Care Partnership fiscal years.

Financial Audit

A general audit of Geminus Corporation is performed each year. The 2023 fiscal year audit was conducted by Blue & Company with no

Officers Briana Barrera Chairperson

South Haven

Members

Bianca Alvarez

Home-Based

Aspen Towner

Spaulding Academy

Sophia Sanchez

Jason Madrigal Vice Chairperson

The ARC

Shaterrah Wigley

Merrillville

Sheridan Alavez

Hammond

Jasmine Dunfee

Little Fireflies Academia Lake Ridge

Mvleesa Gaston

Secretary East Chicago

Adrienne Carroll

Community Representative

1/E(I)

Victor Garcia

Community Representative Food Bank of NWI

Board Chairperson Daniel Klein

Board of Directors Parent Representative

Vice President, Division of Early Childhood Services

Chief Executive Officer, Regional Care Group William Trowbridge

